Sawmill Short Course Log Inputs – Measurement & Conversion Factors

> Dr. Kurt Mackes Assistant Professor Department of Forest, Rangeland, and Watershed Stewardship Colorado State University

Topics to be discussed

- 1. Common log measurements
- 2. Scaling logs
- 3. Conversion factors for log and lumber measurements
- 4. Value added opportunities in grading lumber

Common Log Measurements

> Board Foot
> Cubic foot
> Stacked (Cords)
> Linear foot
> Weight



Board Foot

> Defined as a board containing 144 cubic inches of sawed lumber or the equivalent of a board 12 inches long, 12 inches wide, and 1 inch thick

Board footage calculation (lumber)

- Softwood lumber: Use nominal dimensions
- Hardwood lumber: Use nominal thickness and actual width

Cubic Foot of Wood

Defined as a solid piece of wood that is 1 foot long, 1 foot wide, and 1 foot thick

- This unit is considered the most accurate in common use
- Does not allow for sawkerf, slabs edgings, shrinkage, bark, or sawing method
- Pulpwood and salvage materials often measured in cubic feet or cunits (100 cubic feet)

Cords

- > Defined as a stack of wood that occupies a volume of 128 cubic feet
 - For example, a pile of wood 4 feet tall by 4 feet by 8 feet long is one cord
 - A pile of wood that occupies 160 cubic feet is called a long cord

Linear Foot of Wood

> A wood member or log of variable width and thickness that is one foot in length

For example, slabs (both edged and unedged) are often sold by the linear foot

Wood Weight

Usually measured in tons

- Weigh truck empty and fully loaded, subtracting weight of truck from gross (loaded) weight.
- > Pulpwood, southern yellow pine logs, and some hardwood logs (chipwood)

Scaling Logs

> Board foot log rules
> Cubic foot scaling
> Weight scaling



Board Foot Log Rules


- The three most commonly used board foot log rules are:
 - 1. Scribner Decimal C
 - 2. International (saw kerf ¹/₄ inch)
 - 3. Doyle
 - The International Rule is most precise, but the Scribner Decimal C is more commonly used
 - In the Rocky Mountain Region, Doyle's log rule is only used in eastern Kansas and Nebraska

Log Scaling Assumptions

> The log is a cylinder

- Cylinder diameter equals inside bark diameter at the small end of log
- Cylinder length equals log length
- Logs are cut into boards one inch thick
- > Saw blade thickness (kerf) varies from 1/8 to 3/8 inches
- > Boards are utilized to the specified minimum width
- > The minimum board length equals log length
- > The log if free of defects

Log Rules – Step Functions



Scribner decimal C log rule (In tens - i.e., 0 omitted)

Dia.				a Bd.	Ft. c	of Log	is of	Lengi	<u>th (f</u>	et)
(10.)	6	8	10	12	14	16	18	20	22	2
6	0.5	0.5	1	1	1	2	2	2	34	
Ť	0.5	-	1	2	2234	233	233	233		
8	1	- 1	Ž	2	2	3	3	3	- 4	
ġ	1	2	3	3	3	4	- 1	4	5	
10	Š	3	2334	22334	- 2	7	6	78	ğ	1
11 12	2 2 3	2334567	- 5	6	57	8	ğ	10	- 11	1
ii	ă	5	Ğ	Ť	8	10	11	12	13	1
14	4	Ğ	ž	ġ	10	11	13	14	16	1
15	4456	7	9	11	12	14	16	18	20	2
16	6	8	10	12	- 14	16	18	20	22	2
17	7	. 9	12	14	16	18	21	23	25	23
18	8	11	13	16	19	21	24	27 30	29 33	3
19	9 11	12 14	15 17	18 21	21 24	24 28	27 31	35	38	- Ã
20 21	12	15	19	23	27	30	34	38	42	à
22	13	17	21	25	29	35	38	42	46	ŝ
23	14	19	23	28	33	38	42	47		' Š
24	15	źĩ	25	30	35	40	45	50	55	- 6
25	17	23	29	34	40	46	52	57	63	. 6
25	19	25	31	37	- 44	50	56	62	69	7
27	21	27	34	41	48	.55	62	68	75	8
28	22	29	35	- 44	51	58	65	73	80	8
29	23	31	38	46	53	61	68 74	76 82	84 90	91 92
30	25	33 36	41	49 53	57 62	71	80	89	98	10
31 32	27 28	37	46	55	64	74	83	92	101	iĭ
32	29	39	49	59	69	78	88	98	108	-111
34	30	40	50	60	70	80	90	100	110	12
35	33	44	55	66	77	88	98	109	120	13
36	35	46	58	69	81	92	104	115	127	13
37	39	51	64	77	90	103	116	129	142	15
38 39	40	54	67	80	93	107	120	133	147	16
39	42	56	70	84	98	112	126	140	154	16
40	45	60	75	90	105	120	135 143	150 159	166 175	19
41 42	48 50	64 67	79 84	95 101	111	127 134	151	168	185	20
42	52	70	87	105	122	140	157	174	192	20
44	56	24	93	iii	129	148	166	185	204	20
45	57	76	95	114	133	152	171	190	209	221
46	59	79	99	119	139	159	178	198	218	23
47	62	83	104	124	145	166	186	207	228	24
48	65	86	108	130	151	173	194	216	238	26
49	67		112	135	157	180 187	202 211	225 234	247 257	27
50	70 given	94	117	140	164					

Merchantability Guidelines

Guidelines vary by region:

- The minimum merchantable length is 6 feet, but the minimum can vary from 6 to 16 feet
- Minimum small end diameter is usually 5 to 8 inches
- Minimum percentage of gross scale remaining after scaling is 33% for valuable coniferous and 50% for less valuable species

Defect Deductions

Defect types:

- Mechanical
- Biological
- Physical



Defect Classifications (Region 2)

- 1. Interior defects
- 2. Side defects
- 3. Defects from curve and sweep
- 4. Defects from crotches
- 5. Defects from excessive knots

Methods of Estimating Defect Deductions

Four main methods:

- 1. Squared defect
- 2. Pie-cut
- 3. Length deduction
- 4. Diameter deduction

Squared Defect Method

- Defective area enclosed in a square
- For Scribner Decimal C:


 $D = \underline{W" \times H" \times L'}$ 15

Where: W = Width of defect in inches (plus 1" for waste) H = Height of defect in inches (plus 1" for waste) L = Length of defect D = Deduction in board fee

Commonly used for internal defects such as rots and heart checks

Pie-cut Method

- Used when a defect is deep and pie shaped, contained within a sector of a circle
- > The deduction has the same relationship to total scale as the sector does to the circle
- > Deduction estimates of 1/8, 1/4, 1/3, 1/2, or 2/3 are used
- > Defects that this method applies well to include catfaces, fire scars, grubworm holes, and rotton knots



Length Deduction Method

- Used when defects result in lumber shorter than log length
- It should be used when the deduction for squared defect exceeds the scale of the log length
- Such defects may include sweep, fire scar, knot clusters, large burls, breaks, crotches, massed pitch, and rot

Diameter Deduction

- Involves reducing the scaling diameter of the log
- It is used for defects such as sap rot, weather checks, shallow cat faces, perimeter rings, and excessive knots
- Example: A log with sap rot measures 12" in diameter. The rotten sapwood is 1" thick. The gross diameter of the log is decreased by 2", with a net diameter and scale of a 10" diameter log.

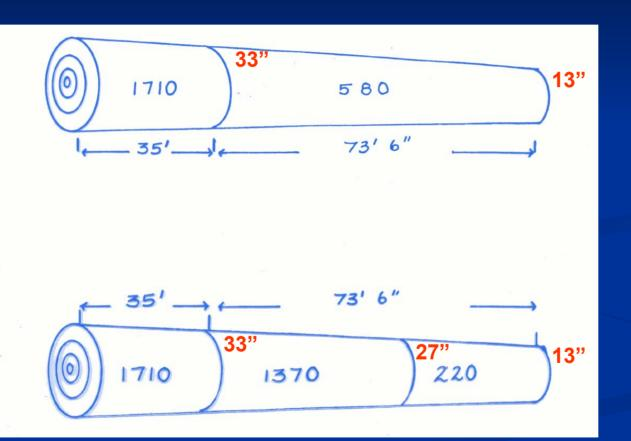
Bucking Logs for Scale (Value)

Bucking objectives:

- Cut logs to mill specifications
- Maximize value of logs cut from stem
- Minimize waste



The Effect of Bucking Decisions on Log Scale (Volume)



Gross Volume (Scribner) = 2290 Board feet

Gross Volume (Scribner) = 3300 Board feet

Cubic Foot Measure

- Cubic foot rules are based on formulae
- The log is consider to be a cylinder having a scaling diameter equal to the diameter inside bark at the log center
- Log volume is equal to the basal area in square feet at the log's center multiplied the log length
- Common cubic foot rules are:
 - Smalian Rule
 - Two-end Conic Rule
 - Sub-Neiloid Rule

Smalian Rule

The average basal area is estimated by measuring diameter inside bark at both log ends, computing basal area for both diameters, and then multiplying the average of the two basal areas by the log length

Cubic foot volume = (Small end BA + Large end BA) x Log length

2

Two-end Conic Rule

> The log is considered to be a frustrum of a cone

Cubic foot volume = $0.005454L \times [D^2(SE) + D^2(LE) + D(SE) + D(LE)]$ 3

Relatively new rule provided as an option by the Columbia River Log Scaling and Grading Bureau

Sub-Neiloid Rule

Used where logs to be scaled have a shape that more closely approaches the frustrum of a neiloid

Cubic foot volume = $0.005454L \times [D(SE) + D(LE)^2)$ 2

> This rule has been used on a more limited basis

Is there a best system? – The case for using cubic volume

Change in length/change in volume criteria

> Ability to account for secondary products

Limiting variations in predicted lumber outputs

Weight Scaling

- Typically used for small diameter low value logs
- Relative to stick scaling, weight scaling is quick and easy
- > Weight can be converted to an equivalent board foot or cord volume using weight scale factors



Benefits of Weight Scaling

- > Reduced scaling costs
- > Requires less handling of logs
- Encourages more efficient loading and prompt delivery of logs after harvesting

Disadvantage of Weight Scaling

This method does not consider size, log quality or species mix, log diameter, length, or soundness

Weight Scaling Data Collection

The following load data is typically collected:

- > Weights (Gross, tare, and net) in pounds
- > Net weight in tons
- Source identities
- Load receipt number
- Destination identification
- > Product identification
- > Ticket number
- Date and time of scale
- > Logger

Weight Scale Factors

- Can use standard weight-scale factors or many companies develop their own to convert weight to an equivalent board foot or cord volume
- Weight scale factors vary with timber quality, moisture content, and mill efficiency
- Because forest site conditions affect specific gravity, weight scale factors also vary with different geographic location

Example: Weight Scaling Factor

Ponderosa pine:

Assume:

- Specific gravity = 0.38
- > Moisture content = 80%
- > 1 cunit = Approximately 1.117 cords
- > 1 MBF (log scale) = Approximately 2 cords

4268 pounds or 2.13 tons per cunit of solid wood3821 pounds or 1.91 tons per cord wood7642 pounds or 3.82 tons per MBF

Estimating the Number of Sample Truckloads Needed to Achieve a Specified Precision of Sale-wide Estimates

$$n = \frac{1}{(PE/CV)^2 (1/t^2) + 1/N}$$

Where:

n = Number of truckloads in sample

N = Estimated truckloads in sale

 $PE = (E/\overline{x}) \times 100\%$

 $CV = (S/\overline{x})$

 $\overline{\mathbf{x}}$ = Mean of ratio in cubic feet of wood per pound of wood and bark

t = Student's t ratio, for n larger than 25, t is approximately equal to 2

E = One-half the width of the desired confidence interval (The precision of the sample estimate of the mean of ratio in cubic feet of wood per pound of wood and bark)

From USFS Research Paper RM 311 by Markstrom & King

Conversion Factors for Log/Lumber Measurements

Board foot measurements: 1 board foot = 144 cubic inches or 1/12cubic feet of solid wood 1 MBF = 1000 board feet1 MBF = 83.33 cubic feet solid wood1 MBF = Approximately 2 cords of wood

Conversion Factors for Log/Lumber Measurements

Cubic foot measurements: 1 Cunit = 100 cubic feet of solid wood 1 Cunit = 1200 board feet 1 Cunit = Approximately 1.117 cords

Board Foot (Scale) to Cubic Volume

Table 4.—Approximate board-foot and cubic-foot conversions.

Wes	tside Scribner	scale ^b	Eastside Scribner scale ^c			
LogBd ft perliametercubic ft(in)(gross)		Cubic ft per 1,000 bd ft	Log diameter (in)	Bd ft per cubic ft (gross)	Cubic ft per 1,000 bd fl	
6	3.32	301	6	3.59	279	
8	3.41	293	8	4.44	225	
10	3.96	253	10	5.03	199	
12	4.52	221	12	5.50	182	
14	5.00	200	14	5.89	170	
16	5.41	185	16	6.25	160	
18	5.75	174	18	6.57	152	
20	6.03	166	20	6.87	146	
22	6.26	160	22	7.16	140	
24	6.45	155	24	7.44	134	
26	6.62	151	1			
28	6.75	148				
30	6.86	146				

(Shaded entries are those used as examples in the text).^a

^a Personal communication, Jim Cahill, research forester, timber quality, USDA Forest Service, Pacific Northwest Forest and Range Experiment Station, Portland, OR.

^b Logs measured using westside Scribner scaling rules.

^c Logs measured using eastside Scribner scaling rules.

From The Woodland Workbook – Measuring Timber Products Harvested from Your Woodland by Oester and Bowers

Conversion Factors for Log/Lumber Measurements

Stacked wood measurements:

Cord = 128 cubic feet of stacked logs
Cord = Approximately 85 cubic feet

of solid wood

Cord = Approximately 500 board feet

(log scale)

Value-added opportunities in grading small diameter logs

- Log grading basics
- Factors that affect
- Grading strategies for small mills and small diameter logs



Log Grading

Definition: Classifying logs based on species, length, diameter, and quality as a means of determining value

Camp run: a mix of saw logs or better quality logs sold at the same price

As log size increases and quality improves, it becomes more common to sell logs at different prices based on grade

Factors that Influence Log Grade


> Species
> Log length
> Log diameter
> Growth rate
> Defects

Log Grades (Example)

Table 5.-Log grades (continued).

Species and grade	Minimum gross length (ft)	Minimum gross diameter (in)	Required standards for quality, log surface, and minimum merchantable volume		
Ponderosa and sugar pine					
Peeler logs	17	30	Logs produce A-grade veneer and high-grade lumber. Log surface 100% clear of knots. Minimum annual ring count is eight/in.		
No. 1 sawmill	16	30	Logs produce D-grade select and better lumber. Log surface 90% clear of knots. Minimum annual ring count is eight/in		
No. 2 sawmill	12	24	Logs produce D-grade select and better lumber. Log surface 75% clear of knots. Minimum annual ring count is eight/in		
No. 3 sawmill	12	24	Logs produce shop-grade and better lumber. Log surface 50% clear of knots. Spacing allows 6 ft between knot whorls, 3 ft between staggered knots. Annual ring count is eight/in.		
No. 4 sawmill	12	12	Logs produce No. 2-grade common and better lumber. Knots on log surface allowed up to $2^{1/2}$ inches in diameter. Larger knots are spaced as in No. 3 logs.		
No. 5 sawmill	12	6	Logs produce No. 3-grade common and better lumber.		
No. 6 sawmill	12	5	Logs do not meet No. 5 requirements (neither diameter nor minimum volume) but produce at least 33 ¹ /3% of gross volume in merchantable lumber.		


The Effect of Bucking Decisions on Log Scale and Grade (Volume and Value)



Grading strategies for small mills and small diameter logs

- > Product diversification, emphasizing value-added products
- Establish criteria for log quality segregation of small logs based on external defects and knot distribution
- Develop log handling systems that can efficiently segregate logs, while minimizing handling costs
- Log grading process may require automated systems with scanning and defect identification capabilities

Colorado Wood Utilization & Marketing Assistance Center - Contact Information >Webpage (www.colostate.edu/programs/cowood)



Dr. Kurt Mackes (970) 491-4066 Kmackes@cnr.colostate.edu